

CSC

Parallel Computing with Elmer

ElmerTeam CSC – IT Center for Science, Finland Elmer FEM webinar 2021

Outline for today

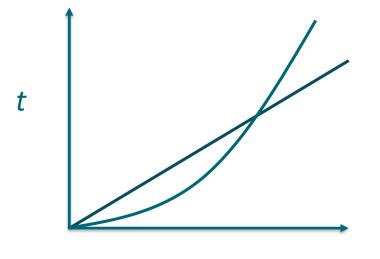
- Algorithmic scalability
- Linear solvers & preconditioners
- Parallel computing principles
- Strong and weak scaling
- Partitioning of meshes
- Parallel vs. serial solution
- Examples on HPC platforms
- Architecture developments

25.3.2021

9

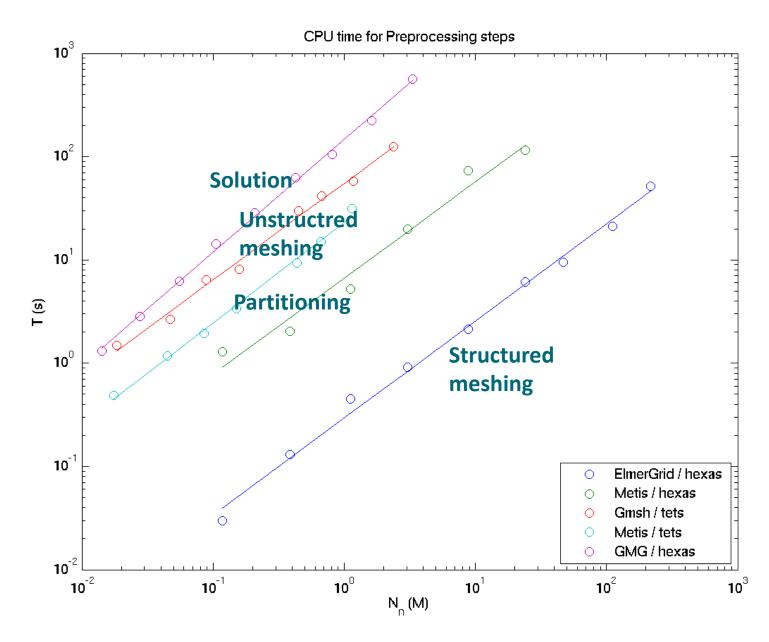
Algorithmic scalability

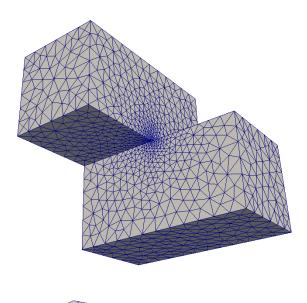
- Before going into parallel computation let's study where the bottle-necks will appear in the serial system
- Each algorithm/procedure has a characteristic scaling law that sets the lower limit to how the solution time *t* increases with problem size *n*
 - The parallel implementation cannot hope to beat this limit systematically
- Targeting very large problems the starting point should be nearly optimal (=linear) algorithm!




n

CPU time for serial pre-processing and solution



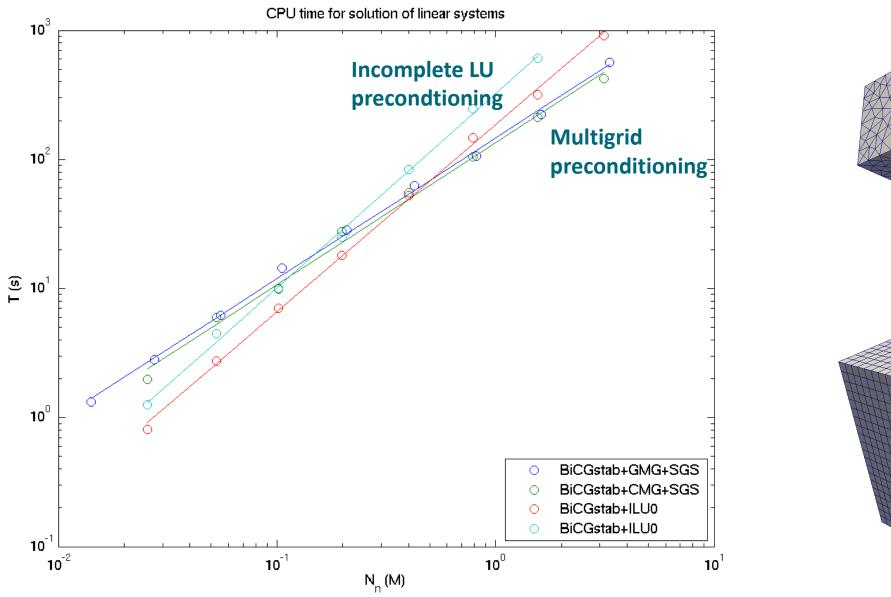


CSC




"winkel"

CPU time for serial solution – one level vs. multilevel



CSC



"winkel"

Serial Poisson equation at "Winkel"

- Success of various iterative methods determined mainly by preconditioning strategy
- Best preconditioner is clustering multigrid method (CMG)

...

MUMPS

umfpack

MUMPS (PosDef)

- For simple Poisson almost all preconditioners work reasonable well
- Direct solvers differ significantly in scaling
- For vector valued problems number of possible strategies increases due to various splitting techniques

• Monolithic vs. segregated methods

kel"	$t = \alpha$	an^{eta}
Linear solver	alpha	beta
BiCGStab+CMG0(SGS1)	178.30	1.09
GCR+CMG0 (SGS2)	180.22	1.10
Idrs+CMG0(SGS1)	175.20	1.10
 BiCgStab + ILU0	192.50	1.13
CG + vanka	282.07	1.16
Idrs(4) + vanka	295.18	1.16
… CG + diag BiCgStab(4) + diag	257.98 290.11	1.17 1.19

4753.99

12088.74

74098.48

1.77

1.93

2.29

14

Linear solvers – example in Elmer sif file

```
Linear System Solver = Iterative
Linear System Iterative Method = "GCR" ! BiCGStab, BiCGStabl, GMRes, Idrs, ...
Linear System Max Iterations = 500
Linear System Convergence Tolerance = 1.0E-08
Linear System Abort Not Converged = False
Linear System Preconditioning = "ILUO" ! ILUO, ILU1, ILU2, ILUT
!Linear System ILUT Tolerance = 1.0e-3
Linear System Residual Output = 10
!Idrs Parameter = 4
!BiCGStabl Polynomial Degree = 6
```

```
!Linear System Residual Mode = Logical True
!Linear System Robust = Logical True ! Works with GCR and BiCGStabl
```

```
! Direct alternative
!Linear System Solver = Direct
Linear System Direct Method = MUMPS ! umfpack
```

Linear solvers used with Elmer

We must solve large sparse linear systems: Ax = b

Iterative methods

- Internal Krylov methods (serial & parallel)
 - HUTIter library: CG, BiCGStab, BiCGStabl, GMRes, TMQMR, QMR
 - \circ Recent additions: GCR, Idrs, BiCGStabl
- Internal Algebraic multigrid (serial)

 AMG and CMG methods (not very robust)

• Hypre (parallel)

- \circ Linear solvers
- Both Krylov methods & BoomerAMG
- Trilinos (parallel)
- AmgX (parallel)

25.3.2021

16

Direct methods

• ...

- Banded (serial only)
- Umfpack (serial only)
- MUMPS (serial and **parallel**)
- MKL Pardiso (parallel, not free)



MUMP S

Preconditioning of linear systems

• Instead of solving the original linear system, one may solve the (left) preconditioned system:

PAx = Pb

where P is an approximation of the inverse if A

 \circ ILUn, Incomplete LU depomposition with fill pattern defined by A^n

Diagonal precondtioner, *P=1/diag(A)*

 \circ No strict guidelines on construction, experimental numerics

- *P* may also be considered to an operator

 Multigrid as precondioner
- The goal of this preconditioned system is to reduce the condition number
 Results to more robust and faster convergence of linear system
- Typically iterative solution: Krylov method + preconditioner
- Parallellization adds the challenge of preconditioning • Many preconditioners are not exactly the same in parallel

• Preconditioners in HUTiter

ILUn, n=0,1,2,3,...
ILUt, specific tolerance
Diagonal
Vanka
AMG and AMG
Preconditioners in Hypre
Parasails
BoomerAMG
ILUn
...

Parallel computing concepts

csc

Computer architectures

- Shared memory
 - \circ All cores can access the whole memory
- Distributed memory
 - All cores have their own memory
 Communication between cores is needed in order to access the memory of other cores
- Current supercomputers combine the distributed and shared memory (within nodes) approaches



Programming models


- Threads (pthreads, OpenMP)
 - Can be used only in shared memory computer
 Limited parallel scalability
 - \circ Simpler or less explicit programming
- Message passing (MPI)
 - Can be used both in distributed and shared memory computers
 - Programming model allows good parallel scalability
 Programming is quite explicit
- Massively parallel FEM codes use typically MPI as the main parallelization strategy

Weak vs. strong parallel scaling

Strong scaling


- How the solution time *T* varies with the number of processors *P* for a fixed total problem size.
- Optimal case: **P** x**T** = const.
- A bad algorithm may have excellent strong scaling
- Typically 104-10⁵ dofs needed in FEM for good strong scaling


25.3.2021



Weak scaling

- How the solution time *T* varies with the number of processors *P* for a fixed problem size per processor.
- Optimal case: *T=const.*
- Weak scaling is limited by algorithmic scaling!






CSC

Basic Parallel workflow (of Elmer)

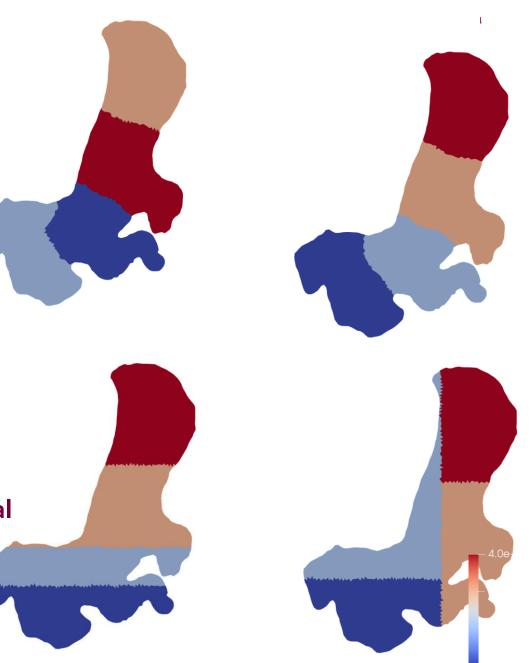
- Both assembly and solution is done in parallel using MPI
- Assembly is trivially parallel
- This is the most common parallel workflow

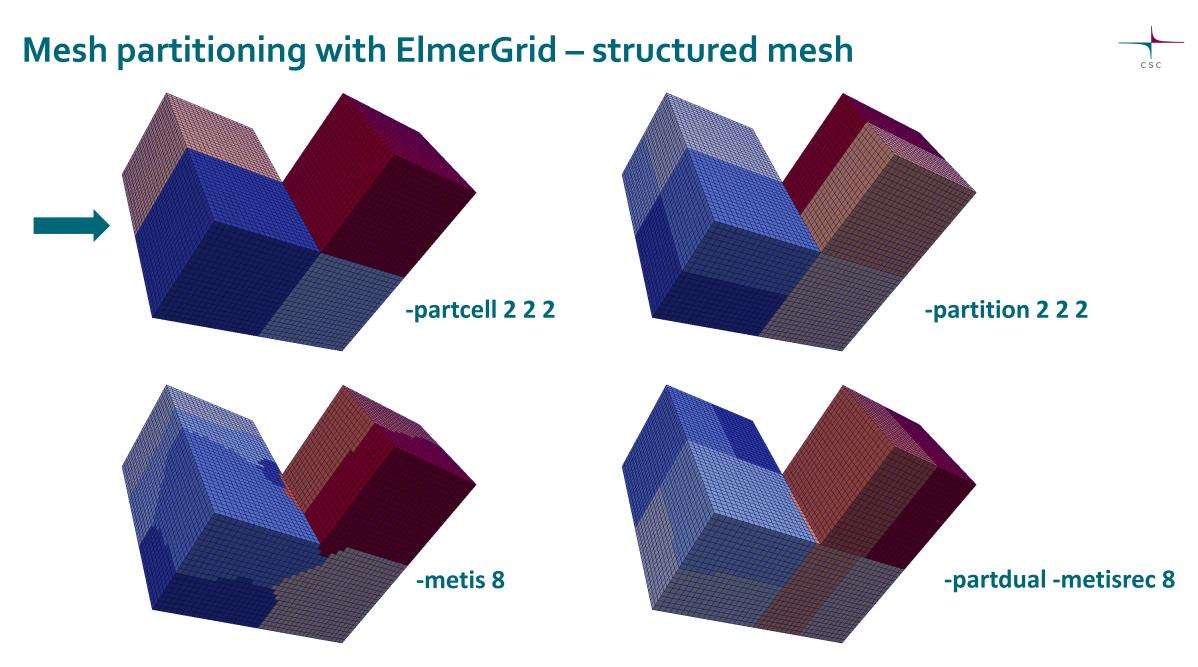


CSC

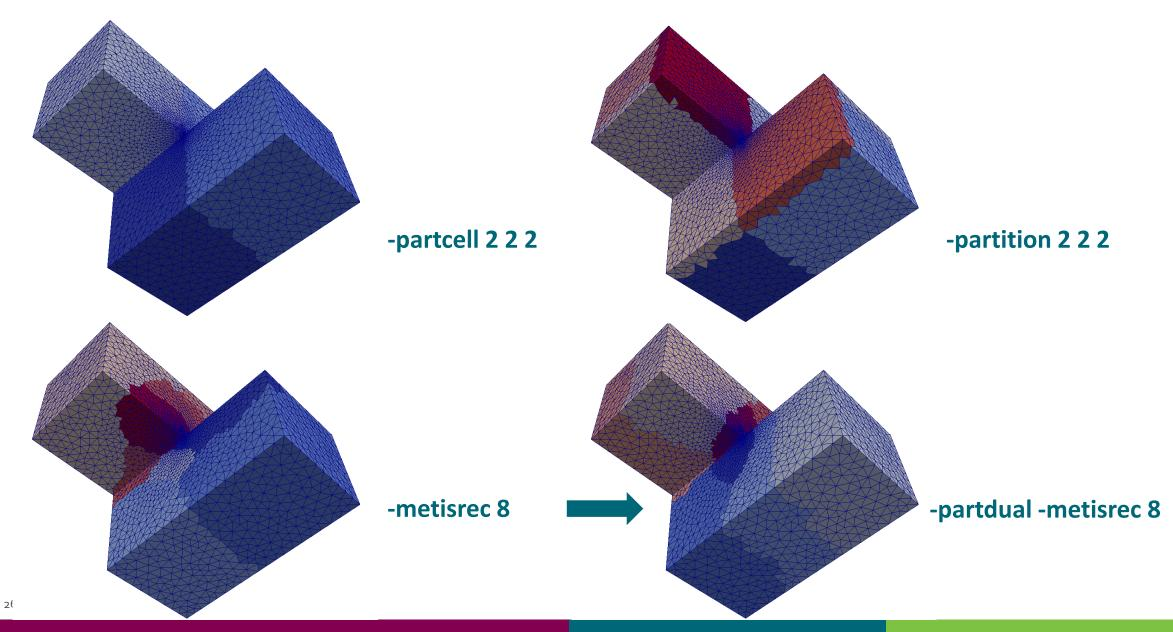
Mesh partitioning with ElmerGrid

- Two main strategies for mesh partitioning
- Metis graph partitioning library: -metiskway #np
 - -metisrec #np
 - \circ Generic strategy
 - \circ Call different graph partitioning routines from Metis
- Division by cartesian directions:
 - -partition nx ny nz
 - -partcell nx ny nz
 - \circ Simple shapes (ideal for quads and hexas)
- Partitioning may be done in nodal or dual graph: -partdual
- Optiomal method for partitioning is highly case-dependent
 - \circ Objective is to minimize communication





Mesh partitioning with ElmerGrid – unstructured mesh

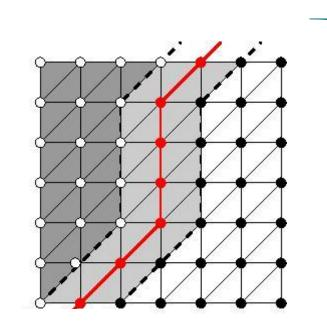


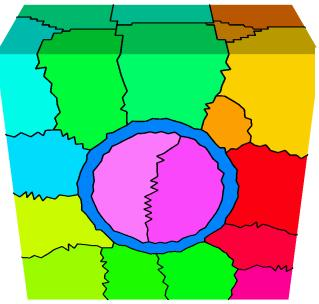
CSC

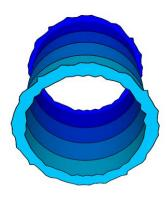
Accounting for halo elements

- It is often desirable to share part of the mesh to neighbouring partitions to eliminate communication

 These are called "halo elements"
- Standard halo provides information on neighbouring element layer: **-halo**
 - Puts "ghost cell" on each side of the partition boundary.
 e.g. Disconstinuous Galerkin
- Special halos for boundary conditions that are connected in some way
 - \circ e.g. Rotating interfaces

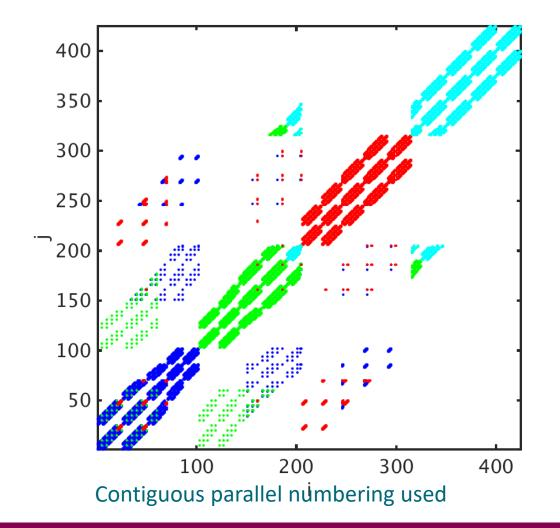







CSC

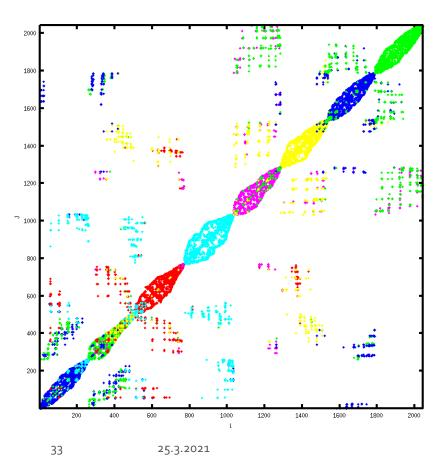
Partitioning and matrix structure

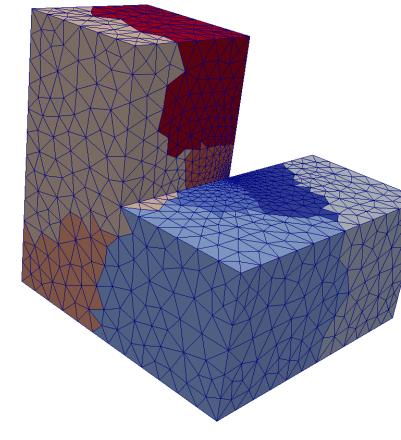




- Shared nodes result to need for communication.
 - Each dof has just one owner partiotion and we know the neighbours for
 - \circ Owner partition usually handles the full row
 - \circ Results to point-to-point communication in MPI
- Matrix structure sets challenges to efficient preconditioners in parallel
 - It is more difficult to implement algorithms that are sequential in nature, e.g. ILU
 - $_{\odot}$ Krylov methods require just matrix vector product, easy!
- Communication cannot be eliminated. It reflects the local interactions of the underlying PDE

Partitioning and matrix structure – unstructured mesh





 Partitioning should try to minimize communication

CSC

- Relative fraction of shared nodes goes as N^(-1/DIM)
- For vector valued and high order problems more communication with same dof count

Metis partitioning into 8

Mesh structure of Elmer

Serial

meshdir/

- mesh.header size info of the mesh
- mesh.nodes node coordinates
- mesh.elements bulk element defs
- mesh.boundary
 boundary element defs with reference to parents

Parallel

meshdir/partitioning.N/

- mesh.n.header
- mesh.n.nodes
- mesh.n.elements
- mesh.n.boundary
- mesh.n.shared information on shared nodes

for each i in [o,N-1]



Serial vs. parallel solution

Serial

- Serial mesh files
- Execution with ElmerSolver case.sif
- Writes results to one file: $\texttt{vtu}\xspace$ files

Parallel

- Partitioned mesh files
- Execution with mpirun -np N ElmerSolver_mpi case.sif
- Calling convention is platform dependent
- Writes results to N vtu files + one pvtu file

Parallel postprocessing using Paraview


- Use ResultOutputSolver to save data to **.vtu** files
- The operation is almost the same for parallel data as for serial data
- There is a extra file **.pvtu** that holds is a wrapper for the parallel **.vtu** data of each partition



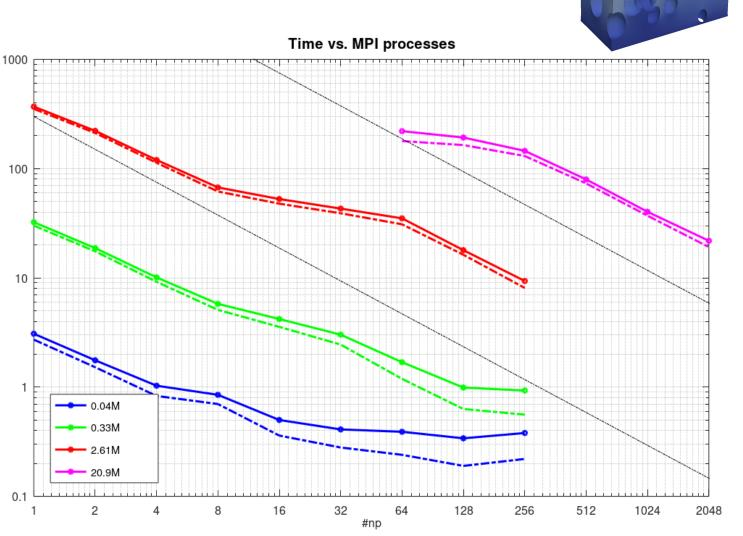
Scalability of Navier problem on "Cheese"

Time(s)

- Good strong scalability is obtained when there are 10's thousands of dofs for each partition
 - $\,\circ\,$ Optimal strong scaling depicted by black lines
- Relative fraction of communication is reduced
- Weak scalability may still be bad
- Complicated memory hierarchy and I/O makes it difficult to estimate the speed




25.3.2021



Test case for nodal Navier equation using CG+ILU0 on mahti.csc.fi

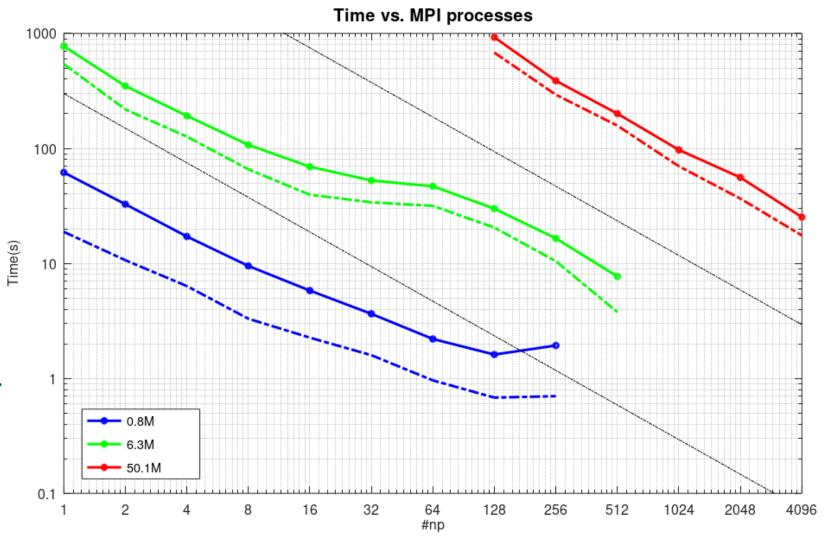


Scalability of edge element AV solver for end-windings



Magnetic field strength (up) and computational mesh (down) of an electrical engine end-windings. Meshing M. Lyly. Simulation on Mahti, J. Ruokolainen, CSC, 2021.





CSC

Test case for magnetostatics using BiCGStabl+none

Challenge of real-world problems

- Linear solver libraries work great for many standard problems • Scalability demonstrated up to 1000's of cores
- Unfortunately many of the real world cases are

 Unsymmetric

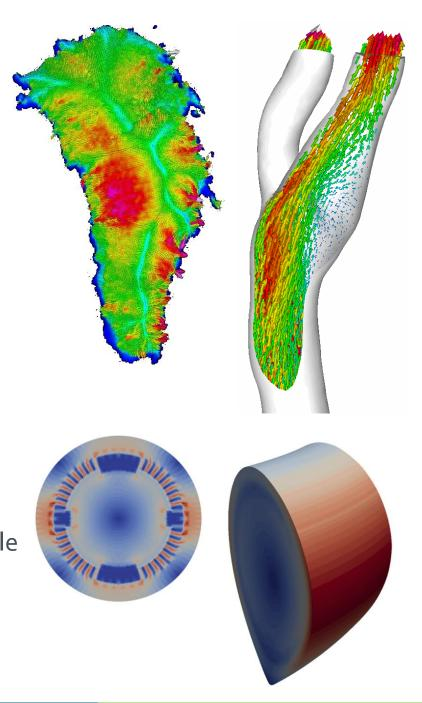
• Constrained

Compromized in mesh quality (aspect ratio)
Etc.

Often the target number of cores is often rather modest

 100's of cores
 But direct solvers are still too slow or memory intensive

 We look on strategies that split the complex problems into more simple ones where standard libraries excel
 => block precontioning



Block preconditioning

- In parallel runs a central challenge is to have good **parallel preconditioners**
- This problem is increasingly difficult for PDEs with vector fields

 Navier-Stokes, elasticity, acoustics,...
 Strongly coupled multiphysics problems
- Preconditioner need not to be just a matrix, it can be a procedure!
- Idea: Use as preconditioner a procedure where the components are solved one-by-one and the solution is used as a **search direction** in an outer Krylov method
- Number of outer iterations may be shown to be bounded
- Individual blocks may be solved with optimally scaling methods
 Multilevel methods

CSC

Block precontioning

• Given a block system

$$\begin{bmatrix} \mathbf{K}_{11} & \cdots & \mathbf{K}_{1N} \\ & \cdots & \\ \mathbf{K}_{N1} & \cdots & \mathbf{K}_{NN} \end{bmatrix} \begin{bmatrix} \mathbf{x}_1 \\ \vdots \\ \mathbf{x}_N \end{bmatrix} = \begin{bmatrix} \mathbf{b}_1 \\ \vdots \\ \mathbf{b}_N \end{bmatrix}$$

Block Gauss-Seidel
 Block Jacobi


 $\mathsf{P} = \left[\begin{array}{cccc} \mathsf{K}_{11} & \mathbf{0} & \mathbf{0} & \cdots \\ \mathsf{K}_{21} & \mathsf{K}_{22} & \mathbf{0} & \cdots \\ \cdots & & & & & \\ \cdots & & & & & \\ \end{array} \right] \qquad \qquad \mathsf{P} = \left[\begin{array}{cccc} \mathsf{K}_{11} & \mathbf{0} & \mathbf{0} & \cdots \\ \mathbf{0} & \mathsf{K}_{22} & \mathbf{0} & \cdots \\ \cdots & & & & \\ \cdots & & & & \\ \end{array} \right]$

- \bullet Preconditioner is the operator which produces the new search direction $s^{(k)}$
- Use GCR to minimize the residual $||\mathbf{b} \mathbf{K}\mathbf{x}^{(k)}||$ over the space $\mathcal{V}_k = \mathbf{x}^{(0)} + \operatorname{span}\{\mathbf{s}^{(1)}, \mathbf{s}^{(2)}, \dots, \mathbf{s}^{(k)}\}$

Motivation for using block preconditioner

- Comparison of algorithm scaling in linear elasticity between different preconditioners • ILU1 vs. block preconditioning (Gauss-Seidel) with agglomeration multigrid for each component
- At smallest system performance about the same
- Increasing size with 8³=512 gives the block solver scalability of *O(~1.03)* while ILU1 fails to converge

	BiCGstab(4)+ILU1		GCR+BP(AMG)	
#dofs	T(s)	#iters	T(s)	#iters
7,662	1.12	36	1.19	34
40,890	11.77	76	6.90	45
300,129	168.72	215	70.68	82
2,303,472	>21,244*	>5000*	756.45	116

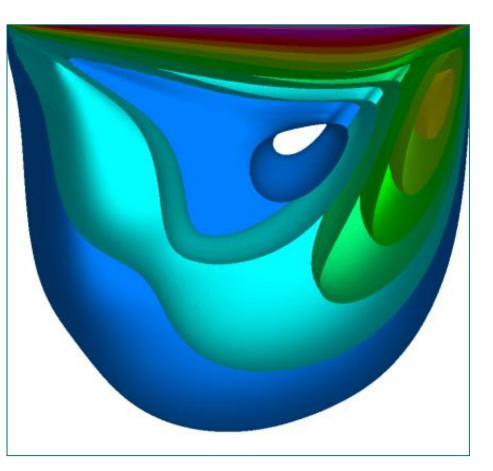


Simulation Peter Råback, CSC.

* No convergence was obtained

Block preconditioner: Weak scaling of 3D driven-cavity

Elems	Dofs	#procs	Time (s)
34^3	171,500	16	44.2
43^3	340,736	32	60.3
54^3	665,500	64	66.7
68^3	1,314,036	128	73.6
86^3	2,634,012	256	83.5
108^3	5,180,116	512	102.0
132^3	9,410,548	1024	106.8



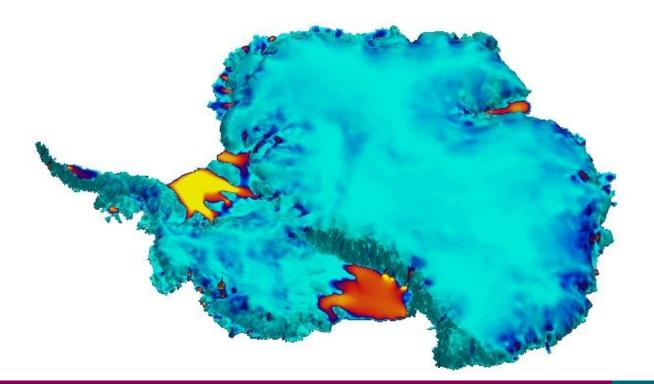
CSC


Velocity solves with Hypre: CG + BoomerAMG preconditioner for the 3D driven-cavity case (Re=100) on Cray XC (Sisu). Simulation Mika Malinen, CSC, 2013.

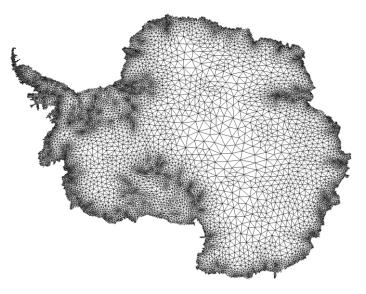
0(~1.14)

Block preconditioner for computational glaciology

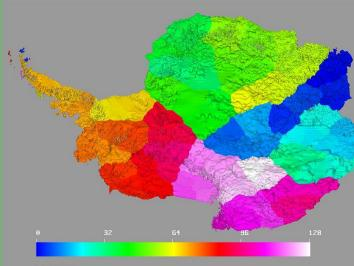
- New generation **IncompressibleNSVec** uses many best practices
- Also block preconditioner applied for robust and speedy execution







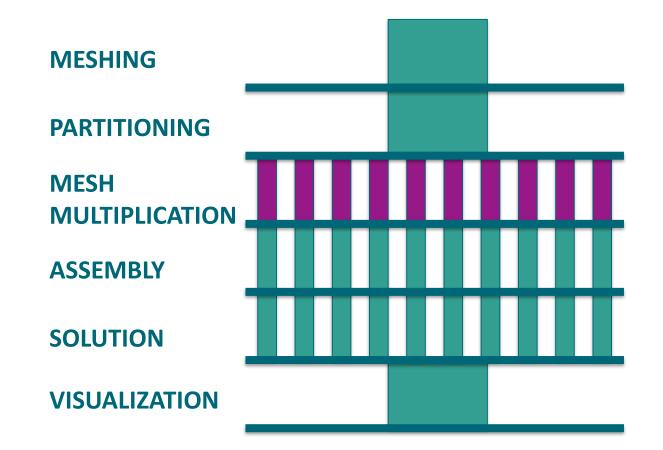
CSC



Partitio

Parallel workflow in Elmer II

• Large meshes may be finilized at the parallel level





Finalizing the mesh in parallel level

- First make a coarse mesh and partition it
- Division of existing elements (**2^DIM^n** -fold problem-size)

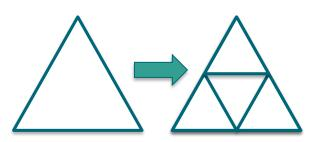
o Known as "Mesh Multiplication"

o In Simulation block set "Mesh Levels = n"

 $_{\odot}$ There is a geometric multigrid that utilizes the mesh hierarchy $_{\odot}$ Simple inheritance of mesh grading

- Increase of element order (p-elements) • There is also a p-multigrid in Elmer
- Extrusion of 2D layer into 3D for special cases • Example: Large Ice-sheets
- For complex geometries this is often not an option

 Optimal mesh grading difficult to maintain
 Geometric accuracy cannot be increased







Internal Mesh Multiplication

- Each edge is split into half

 8-fold number of elements in 3D
 4-fold number of elements in 2D
- Eliminates I/O bottle-neck
- Extremely fast compared to other steps
- Works on serial and parallel level

Simulation

```
...


Mesh Levels = 2

Mesh Keep = 1

! Mesh Grading Power = 3

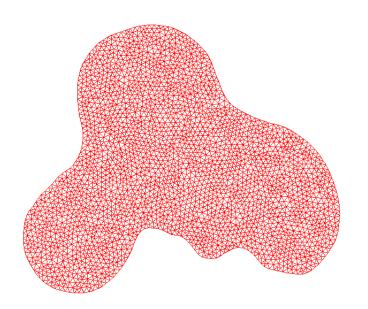
! Mesh Keep Grading = True


End
```



Internal mesh extrusion

- Start from 2D and exrude to 3rd dimension
- Extremely fast, serial & parallel





3D internally extruded mesh

2D mesh by Gmsh

Simulation

Extruded Mesh Levels = 10
Extruded Mesh Density = Variable Coordinate 3
Real MATC f(tx) ! Any function

Design Alvar Aalto, 1936



CSC

Elmer and vectorization

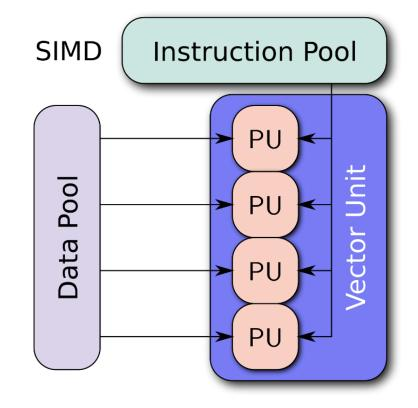
- New computer architectures use **SIMD** (=vector) units to do fast computations
- If you (on an Intel chip) don't utilize this, you a priori loose ³/₄ of your performance
- FEM: **assembly** = creating the matrix

solution = solving it

- Until recently, assembly procedures in Elmer did not utilize SIMD
- Some new solvers do:

o NSIncompressibleVec

- \circ StatCurrentSolveVec
- Gains depend on the number of integration points



By Vadikus - Own work, CC BY-SA 4.0, https://commons.wikimedia.org/w/index.php?curid=39715273

Elmer and threading

- The number of threads in CPUs keep increasing but the clock speed has stagnated
- Significant effort has been invested for the hybrization of Elmer
 - In practice means **OpenMP** pragmas in the code
 Assembly process has been multithreaded and vectorized
 - \circ "Coloring" of element to avoid race conditions
- Speed-up of assembly for typical elements varies between 2 to 8.
- As an accompanion the multitreaded assembly requires multithreaded linear solvers.
- New generation solvers ideally both vectorized and threaded!

Multicore speedup, P=2 128 threads on KNL, 24 threads on HSW				
Element (#ndofs, #quadrature points)	Speedup		Optimized local matrix evaluations / s	
	KNL	HSW	KNL	HSW
Line (3, 4)	0.7	2.0	4.2 M	14.5 M
Triangle (6, 16)	2.5	3.9	2.6 M	6.5 M
Quadrilateral (8, 16)	2.8	4.0	2.6 M	6.6 M
Tetrahedron (10, 64)	7.9	6.3	1.0 M	1.5 M
Prism (15, 64)	8.3	5.8	0.8 M	0.9 M
Hexahedron (20, 64)	7.2	5.8	0.6 M	0.9 M

Speed-up assembly process for poisson equation using 2nd order p-elements. Juhani Kataja, CSC, IXPUG Annual Spring Conference 2017.

Elmer on GPUs

- It is diffucult to move a large legacy code onto GPUs
- Easiest to start from critical sections that are offloaded to the GPU
 - \circ Solution of linear systems
- Interface to AMGX added recently
 - \circ Serial interface
 - o Multi tasking (MPI) and multi-GPU interface
 - Found well working setup for elasticity (Navier) problem (CG+AMG)
- Ideal for problems where matrix stays the same between calls and r.h.s. changes

• Performance sweet-spot: 4GPU+20 MPI ranks

CSC

Speed-up vs only using the node's CPUs: 16/12 = 1.3x

MPI/GPU	5	10	20	40
1	Out of memory	11/255	27/355	AMGX exception
2	8/30s	13/255	14/225	46/50s
4	4/26s	5/16s	6s/12s	15/20s

T. Zwinger, J. Ruokolainen & G. Gadeschi, 2020

Recipes for resolving scalability bottle-necks

- Use algorithms that scale well when possible
 - o E.g. Multigrid methods
 - \circ Tailored preconditioners
- If the initial problem is difficult to solve effectively divide it into simpler sub-problems
 - \circ One component at a time -> block preconditioners
 - \odot One domain at a time -> FETI
 - Splitting schemes (e.g. Pressure correction in CFD)
- Finalize mesh on a parallel level (minimize I/O)
 Mesh multiplication or parallel mesh generation
- Analyze results on-the-fly and reduce the amount of data for visualization
- Take use on new developments in architecture



Most important Elmer resources

• <u>http://www.csc.fi/elmer</u>

 $_{\odot}$ Official Homepage of Elmer at CSC

• <u>http://www.elmerfem.org</u>

o Discussion forum, wiki, elmerice community

• <u>https://github.com/elmercsc/elmerfem</u>

GIT version control

<u>http://youtube.com/elmerfem</u>

Youtube channel for Elmer animations

- <u>http://www.nic.funet.fi/pub/sci/physics/elmer/</u>
 o Download repository
- Further information: elmeradm@csc.fi

