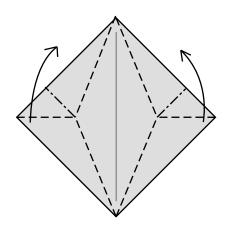
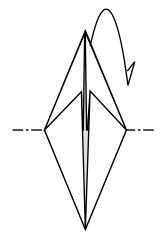
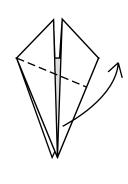
Complex An 18" square makes a model 6" high



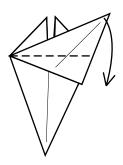


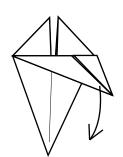


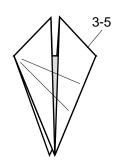
1. With darker side up, form rabbit ears on both sides.

2.Swing back.

3. Valley up.



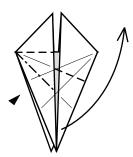


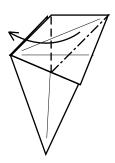


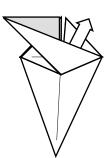
4. Valley down.

5.Unfold.

6.Repeat steps 3-5 in mirror image.







7. Asymmetrical squash.

8.Squash.

9.Pull out single layer to make symetrical.